## **CÁPRI GLOBAL**

February 13, 2022

The Secretary BSE Limited Pheeroze Jeejeebhoy Towers Dalal Street, Fort Mumbai - 400 001 Scrip Code: 531595 The Secretary National Stock Exchange of India Limited Exchange Plaza, 5<sup>th</sup> Floor Plot No- 'C' Block, G Block Bandra-Kurla Complex, Bandra (East) Mumbai – 400 051 Scrip Code: CGCL

#### Sub: Investor Presentation Q3FY22

Dear Sir / Madam,

Pursuant to Regulation 30 of SEBI (Listing Obligations & Disclosure Requirements) Regulations, 2015 and further to our letter dated February 05, 2022, intimating Earning Conference Call scheduled on February 14, 2022, we are forwarding herewith presentation titled "Q3FY22 Earnings Presentation".

You are requested to take the same on record for dissemination to the stakeholders.

Thanking you,

Yours faithfully, for Capri Global Capital Limited

Yashesh Bhatt Company Secretary & Compliance Officer

Encl.: As Above

#### **Capri Global Capital Limited**

# CAPITAL LIMITED

## Responsible. Resilient. Ready.

Q3FY22 Earnings Presentation

12<sup>th</sup> February 2022

#### Disclaimer

This presentation is for information purposes only and does not constitute an offer, solicitation or advertisement with respect to the purchase or sale of any security of Capri Global Capital Limited (the "Company") and no part of it shall form the basis of or be relied upon in connection with any contract or commitment whatsoever. This presentation is not a complete description of the Company. Certain statements in the presentation contain words or phrases that are forward looking statements. All forward-looking statements are subject to risks, uncertainties and assumptions that could cause actual results to differ materially from those contemplated by the relevant forward-looking statement. Any opinion, estimate or projection herein constitutes a judgment as of the date of this presentation, and there can be no assurance that future results or events will be consistent with any such opinion, estimate or projection. All information contained in this presentation has been prepared solely by the Company. No information contained herein has been independently verified by anyone else. No representation or warranty (express or implied) of any nature is made nor is any responsibility or liability of any kind accepted with respect to the truthfulness, completeness or accuracy of any information, projection, representation or warranty (expressed or implied) or omissions in this presentation. Neither the Company nor anyone else accepts any liability whatsoever for any loss, howsoever, arising from any use or reliance on this presentation or its contents or otherwise arising in connection therewith. The distribution of this document in certain jurisdictions may be restricted by law and persons into whose possession this presentation comes should inform themselves about, and observe, any such restrictions.







## **Business Performance**



### **Executive Summary : Key Highlights**

Highest ever Cons. PAT of Rs649mn (32% YoY, 24% QoQ) in Q3FY22, surpassing previous high of Q2FY21, consolidated RoE 14.1%, RoA 4.2%.



Strong business momentum sustained; total disbursals Rs9,064mn (2.7x YoY and 55% QoQ); AUM growth at 42% YoY; Co-lending arrangement activated, company to foray into gold loans.



Strong and well-funded balance sheet, cost of funds stable at 8.2%; well positioned for a medium-term growth trajectory of +22-27% CAGR FY22-FY27E.



Gross Stage 3 ratio improved to 3% (-27bps QoQ); restructured assets declined to 4% of AUM (-42bps QoQ); collection efficiency improving.



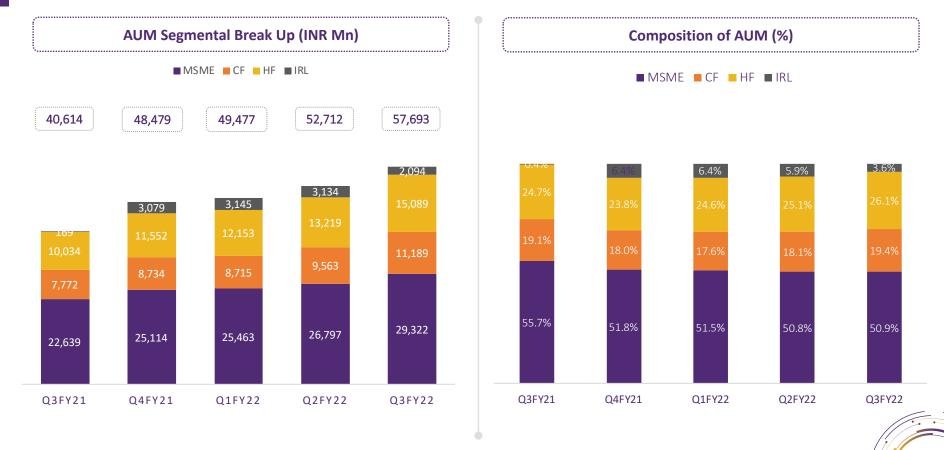
Added 11 new branches, branch count at 110, group staff count at 2,852.



Way forward: Steady opening up in most geographies of operations after third and short-lived Covid19 wave; on path to deliver +20% AUM growth in FY22E.



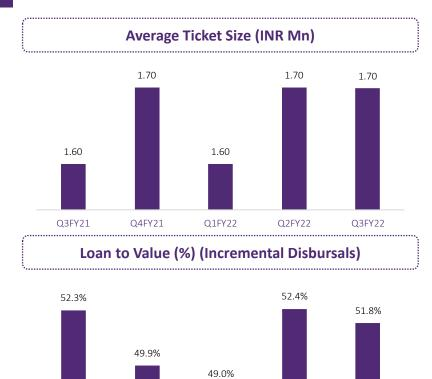
### **Business Update : Balanced Momentum In AUM Growth**



#### **Disbursals : Strong Momentum Continues**



#### **MSME Business Update**



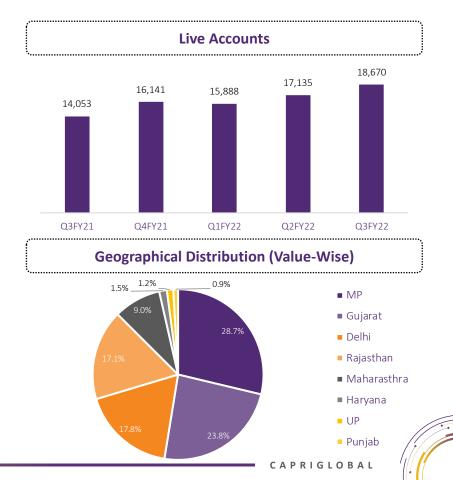
Q1FY22

Q2FY22

Q3FY22

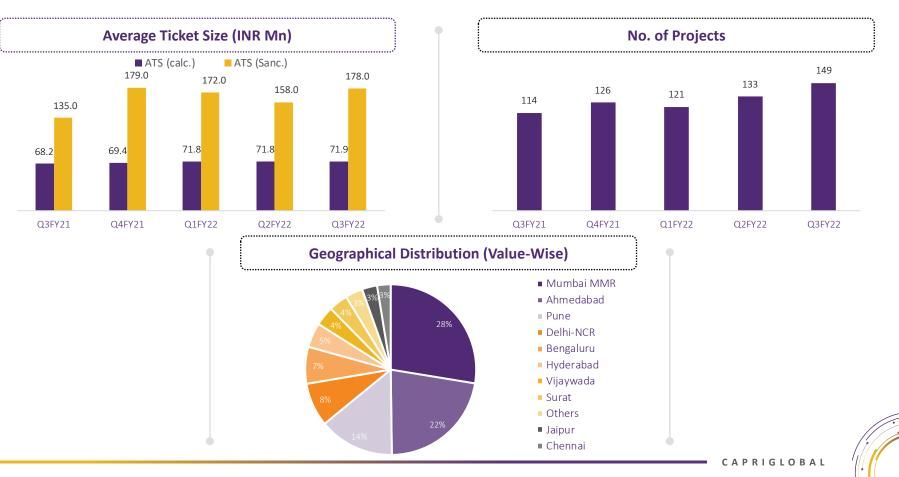
Q3FY21

Q4FY21

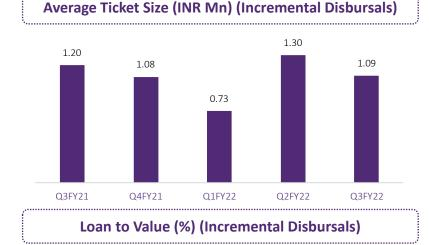


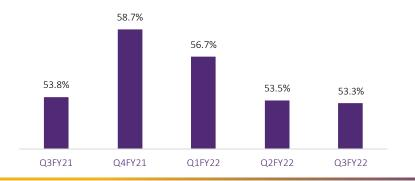
7

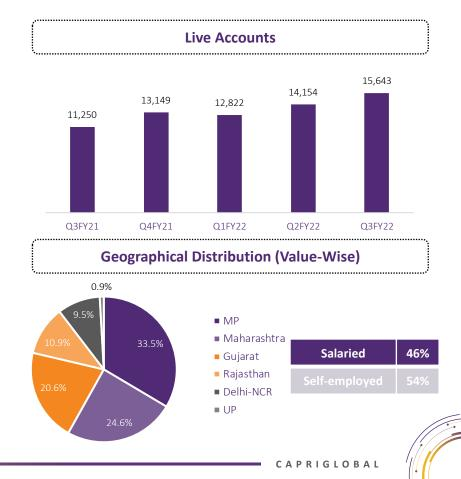
#### **Construction Finance Business Update**



### **Housing Finance Business Update**



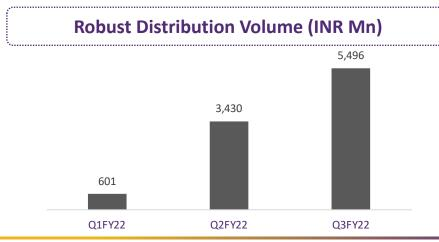


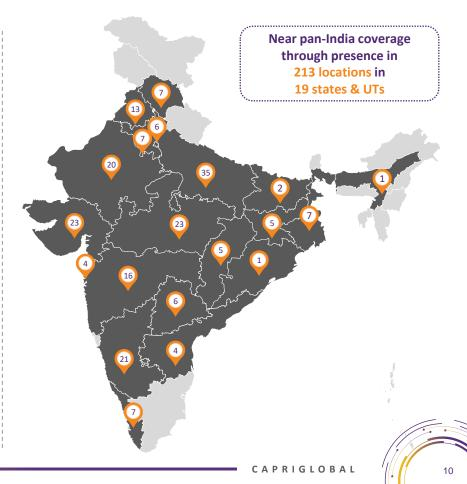


#### **Car Loan Distribution: Robust Fee Potential**

#### New Distribution Tie-ups, Footprint Expansion Continues

- Tied up with HDFC Bank and Bank of Baroda during Q3FY22 for new car loan distribution taking total tie-ups to 5 including existing ones with IOB, YES, and UNIONBANK.
- Footprint has been further expanded to 213 locations in Q3FY22 from 186 locations in Q2FY22. Team size of 400+ as of Q3FY22.
- Business has broken even.



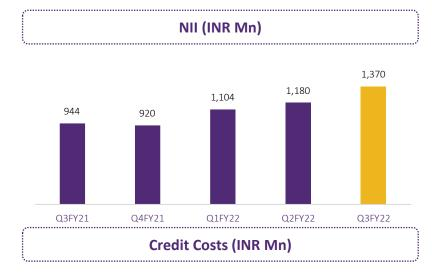


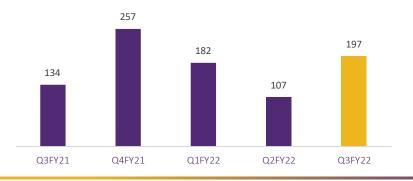


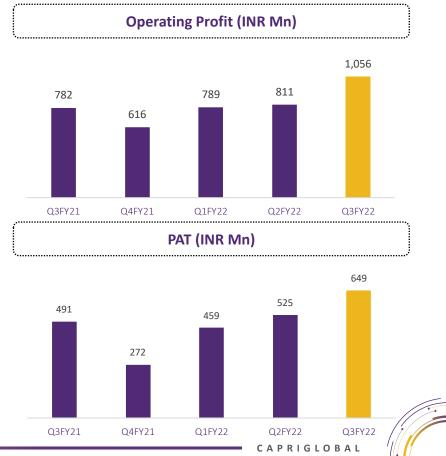
## **Earnings Performance**



#### **Performance Matrix : Core Earnings Performance Remained Robust**







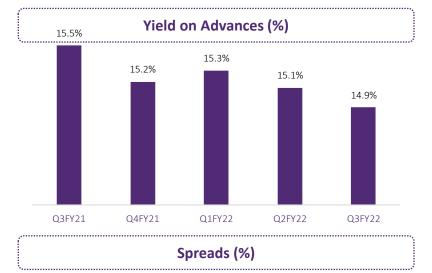
12

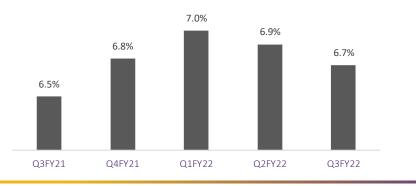
### **Key Ratios : Segmental Yields Showing Softening Trend**

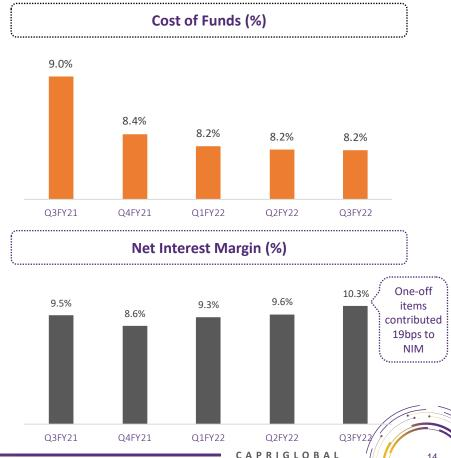


13

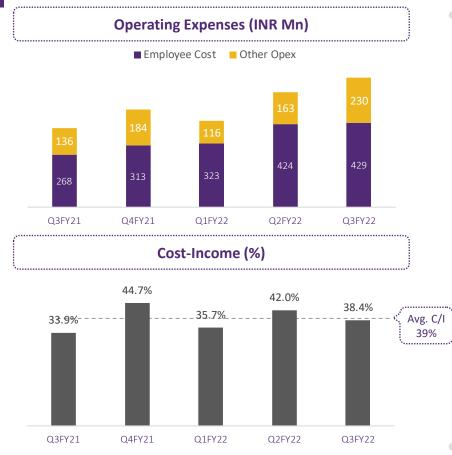
#### **Key Ratios : Spreads Healthy**

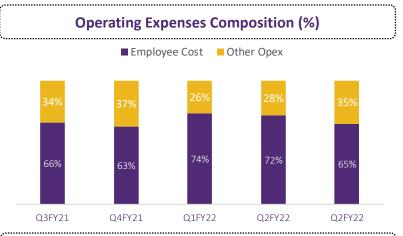




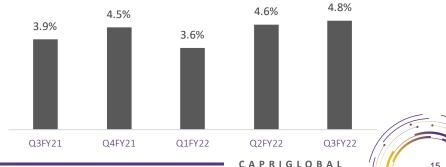


#### **Operating Expenses : Stable Cost Ratios**

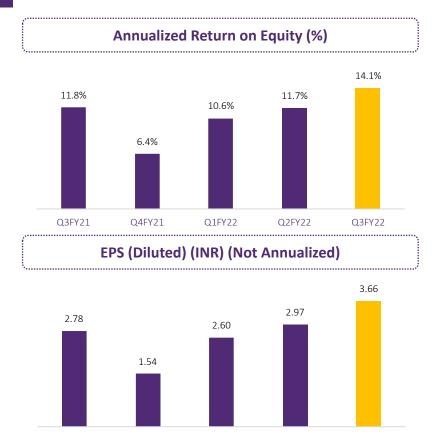




#### Cost / AAUM (%) (annualized)



#### **Key Ratios : Profitable Growth**



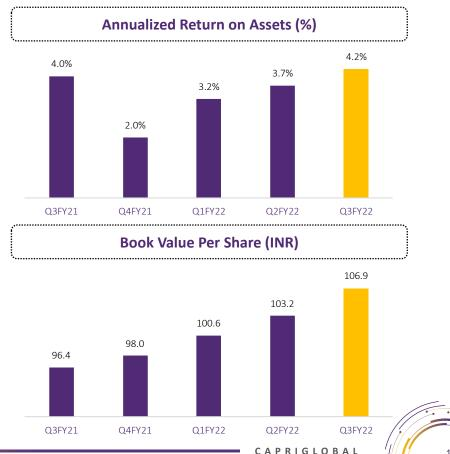
Q1FY22

Q2FY22

Q3FY22

Q3FY21

Q4FY21

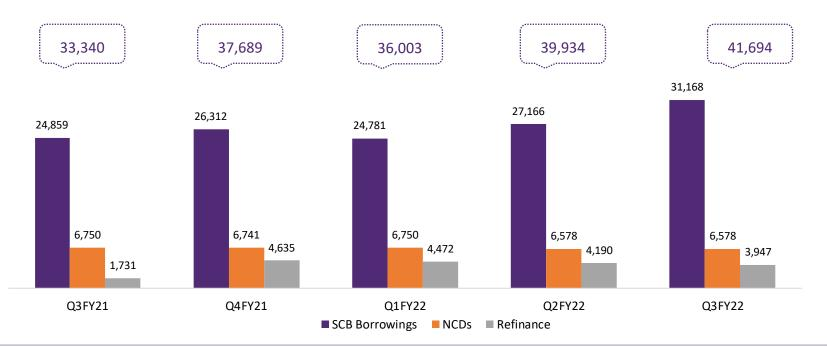




## Liabilities & Liquidity Position Update



### **Liability Mix : Steady Diversification In Borrowings**



- Nil exposure to short-term money market instruments.
- o CGCL's prudence in having higher share of long-term borrowings resulted in positive ALM across buckets on cumulative basis

### **Liquidity Position : Continue to Maintain Adequate Buffer**

Particulars (INR Mn)	CGCL (Standalone)	CGHFL	Consolidated
Limits Sanctioned	42,368	21,713	64,081
Limits Availed	35,838	17,713	53,551
Un-Drawn	6,530	4,000	10,530
Repaid	7,741	3,924	11,665
Outstanding	28,097	13,789	41,886
Total no. of relationship maintained	17	12	
Limits Sanctioned in FY22	8,600	3,000	11,600

 CGCL has active borrowing relationship with 17 Financial Institutions across PSU, Private Sector Banks, Foreign Banks, Mutual funds, Life Insurance companies and Public sector Financial Intuitions.

• The company shall be looking to further diversify its source of funds.

### **Liquidity Position : Repayment of High-Cost Loans**

Particulars (INR Mn)	CGCL (Standalone)	CGHFL	Consolidated
Dues during FY2021-22 (exc. Prepayments made in FY22)	6,483	2,369	8,852
Payment made as per schedule (A)	1,305	448	1,753
Prepayments made for the year (B)	2,768	1,362	4,130
Total repayments/prepayments (A+B)	4,073	1,810	5,883
Balance Payment for FY2021-22	2,410	559	2,969
Additional prepayments beyond FY2021-22 (C)	0	63	63
Total Repayments / Prepayments (A+B+C)	4,073	1,873	5,946



### **Asset-Liability Split : Maturity Buckets Are Well Balanced\***

50,421 22,228 21,470 16,328 15,918 9,800 6,654 6,296 5,403 4,515 1,924 4.347 1,489 754 upto 1 month >1-3 months >3-6 months >6-12 months 1-3 years 3-5 years >5 years

Asset-Liability Mix (INR Mn) - Ensuring Optimally Matched Balance Sheet



Particulars (INR Mn)	Ending	up to 1 month	>1-3 months	>3-6 months	>6-12 months	1-3 years	3-5 years	>5 years
Cumulative Inflow - Outflow	Mar'21	5,900	8,758	11,349	12,241	18,141	24,259	53,210
Have consistently remained cautious about short-term asset & liability mismatches by ensuring optimally matched Balance Sheets								



\* Consolidated; as of FY21

### **Asset-Liability Position : Well-Balanced for Short Term\***



For CGCL, the available Liquid Funds in the start was INR 4,120 Mn while for CGHFL it was INR 1,100 Mn including Bank, MF and short-term deployments

\* Jan-Jun'22



## Asset Quality and Collection Efficiency



### **Asset Quality : Consolidated Stage Analysis As per IND-AS**

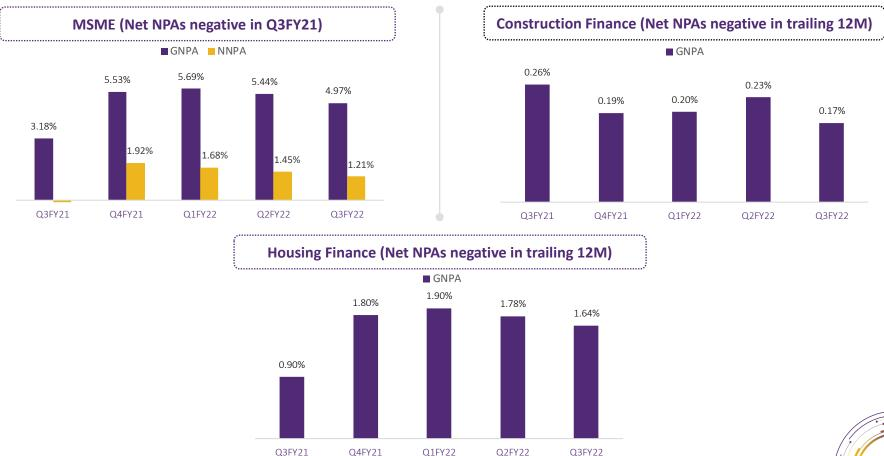
INR Mn except stated

ECL Analysis As Per IndAS	Q3FY22	Q2FY22	Q1FY22	Q4FY21	Q3FY21
Stage 1 & 2 - Gross	55,988	51,006	46,870	39,515	40,711
Stage 1 & 2 - ECL Provisions	944	823	730	603	320
Stage 1 & 2 - Net	55,044	50,183	46,140	38,912	40,391
Stage 1 & 2 - ECL Provisions %	1.69%	1.72%	1.56%	1.53%	0.79%
Stage 3 – Gross	1,724	1,715	1,613	825	902
Stage 3 – ECL Provisions	515	487	450	345	532
Stage 3 – Net (net of aggregate ECL prov.)	1,208	1,228	1,163	480	370
Stage 3 – ECL Provisions %	29.9%	28.4%	27.8%	41.8%	59.0%
Total ECL Provisions	1,459	1,310	1,180	948	852
Stage 3 % – Gross NPA	2.99%	3.25%	3.45%	3.32%	2.03%
Stage 3 % – Net NPA	0.47%	0.61%	0.81%	0.91%	Negative
Provision Coverage Ratio %	84.6%	76.4%	73.1%	114.9%	94.5%
Restructured Assets	2,287	2,312	2,038	1,843	1,100
Restructured Assets (%)	4.0%	4.4%	4.2%	4.6%	2.6%
Prov. on Restr. Assets	295	295	252	230	110
Prov. on Restr. Assets (%)	12.9%	12.8%	12.3%	12.5%	10.0%

• Std. restructured assets: MSME Rs 2,094mn (7.1% of MSME AUM), Housing Rs 135mn (0.9% of Housing AUM), CF & IRL – NIL

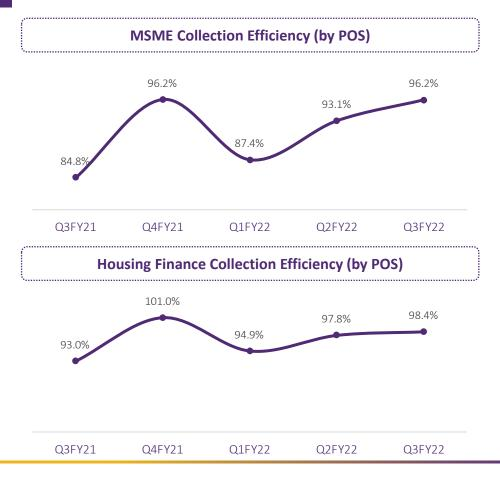
• Standard restructured assets 3.9% of AUM in Q3FY22.

#### **Segmental NPAs : Asset Quality Is Stabilizing**



CAPRIGLOBAL

### **Collection Efficiency : Steady Improvement**



#### **MSME:** Normalising fast

- MSME portfolio collection efficiency has continued to improve after the second lockdown in Q1FY22.
- This is also reflected in the Stage 2 assets, which have shown stable to declining (improving) trend.

#### **Housing Finance: Steady Improvement**

• Collection efficiency in Affordable Housing continues to improve.

#### Note:

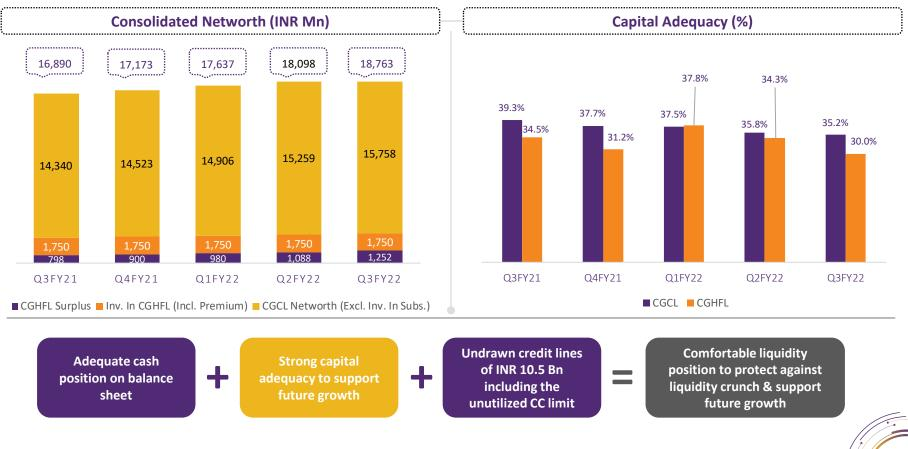
- In-line with the reporting methodology being followed widely, we have shifted from reporting collection efficiency based on POS previously to one based on billing presently. Past data has been suitably adjusted.
- Collection Efficiency = (Total Collections *less* Foreclosures) / Total Billings for the Period \* 100



## **Capital Adequacy**



#### Well Capitalized Balance Sheet: Aid to Expansion

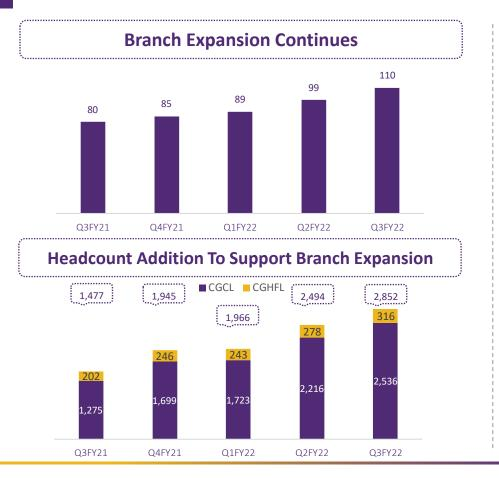




## **Network and Financials**



#### **Network: Presence In Major Growth Centres**



#### Strong Network Expansion Over Medium Term

- Swift branch roll-out continued during Q3FY22.
  Added 11 branches during the quarter taking total branch additions to 25 branches YTD.
- Branch network includes 5 exclusive branches dedicated to car loan distribution business, one each at Chandigarh, Lucknow, Kolkata, Surat, and Bengaluru.
- Target of doubling the Urban Retail branch presence over medium term.
- Gold loan business shall open exclusive branches with a target of reaching 1,500 locations over next five years.
- Hiring is keeping pace with the business requirements.



#### **CGCL Cons. Inc. Statement : Quarterly Comparison**

Particulars (INR Mn)	Q3FY22	Q3FY21	Y-o-Y (%)	Q2FY22	Q-o-Q (%)
Interest earned	2,192	1,673	31.0%	1,980	10.7%
Interest expended	821	729	12.7%	799	2.8%
Net interest income	1,370	944	45.1%	1,180	16.1%
Non-interest income	346	242	42.8%	217	59.1%
Core operating income	289	235	23.0%	159	81.9%
Other income	57	7		58	
Total income	1,716	1,187	44.6%	1,398	22.8%
Operating expenses	659	404	63.1%	587	12.3%
Employee cost	429	268	60.3%	424	1.3%
Other operating expenses	230	136	68.5%	163	40.7%
Operating profit	1,057	782	35.1%	811	30.4%
Total provisions	197	132		107	
ECL provisions	153	113		92	
Write-offs	44	19		15	
Profit before tax	861	650	32.4%	704	22.2%
Тах	212	159		180	
Implied tax rate	24.6%	24.4%		25.5%	
Profit after tax	649	491	32.0%	525	23.7%
EPS (diluted) (Rs.)	3.66	2.78		2.97	

RIGLOBAL

### **CGCL Consolidated Balance Sheet : Quarterly Comparison\***

Particulars (INR Mn)	Q3FY22	Q3FY21	Y-o-Y (%)	Q2FY22	Q-o-Q (%)
Paid-up equity	351	350	0.3%	351	0.1%
Reserves and surplus	18,412	16,540	11.3%	17,747	3.7%
Networth	18,763	16,890	11.1%	18,098	3.7%
Bank borrowings and refinance	35,115	26,590	32.1%	31,356	12.0%
NCDs	6,578	6,750	-2.5%	6,578	0.0%
Other liabilities and provisions	3,722	1,340	177.8%	2,840	31.0%
Total shareholders' equity and liabilities	64,179	51,570	24.4%	58,873	9.0%
Cash and bank balances	1,104	720	53.4%	1,367	-19.2%
Investments	5,857	11,000	-46.8%	5,702	2.7%
Assets under financing activities	55,623	38,990	42.7%	50,735	9.6%
Other assets	1,595	860	85.4%	1,069	49.2%
Total assets	64,179	51,570	24.4%	58,873	9.0%

32

\* Q3FY22 and Q3FY21 balance sheets were not subject to audit review.

#### **CGHFL Income Statement : Quarterly Comparison**

Particulars (INR Mn)	Q3FY22	Q3FY21	Y-o-Y (%)	Q2FY22	Q-o-Q (%)
Interest earned	521	348	49.7%	437	19.3%
Interest expended	243	203	19.8%	228	6.4%
Net interest income	279	146	91.3%	209	33.5%
Non-interest income	72	83	-12.9%	64	13.1%
Core operating income	34	33	2.9%	21	59.4%
Other income	38	50	-23.3%	43	-10.0%
Total income	351	229	53.5%	273	28.7%
Operating expenses	124	91	36.0%	93	33.6%
Employee cost	64	49	30.0%	53	21.2%
Other operating expenses	60	42	43.0%	40	49.9%
Operating profit	227	138	65.1%	180	26.2%
Total provisions	21	23		42	
ECL provisions	16	22		42	
Write-offs	5	1		0	
Profit before tax	206	114	80.5%	138	49.6%
Тах	42	21		28	
Implied tax rate	20.5%	18.4%		20.2%	
Profit after tax	164	93	75.8%	110	49.0%
EPS (diluted) (Rs.)	2.70	1.54		1.81	

### **CGHFL Balance Sheet : Quarterly Comparison\***

Particulars (INR Mn)	Q3FY22	Q3FY21	Y-o-Y (%)	Q2FY22	Q-o-Q (%)
Paid-up equity	607	607	0.0%	607	0.0%
Reserves and surplus	2,395	1,941	23.4%	2,231	7.3%
Networth	3,002	2,360	27.2%	2,730	10.0%
Borrowings	13,718	9,729	41.0%	12,202	12.4%
Other liabilities and provisions	1,085	372	191.5%	325	234.0%
Total shareholders' equity and liabilities	17,805	12,461	42.9%	15,257	16.7%
Cash and bank balances	462	129	258.3%	68	575.6%
Investments	2,482	2,472	0.4%	1,924	29.0%
Assets under financing activities	14,621	9,717	50.5%	12,768	14.5%
Other financial assets	26	19	38.9%	310	-91.5%
Other non-financial assets	213	124	71.9%	186	14.8%
Total assets	17,805	12,461	42.9%	15,257	16.7%

34

\* Q3FY22 and Q3FY21 balance sheets were not subject to audit review.



## Way Forward In FY22...



### Way Forward : FY22E and Beyond

AUM growth in 9MFY22 is 19% and we are well poised to comfortably exceed our full year growth target of +20% YoY. Addition of gold loans to product bouquet enhances our growth outlook; we are well poised to deliver a 22-27% CAGR FY22E-FY27E in AUM growth.

After some elevated stress in H1FY22 due to restructuring, we are witnessing a stabilization in asset quality. We remain optimistic the overall business environment shall continue to improve and support improvement in asset quality.

9MFY22 annualized credit cost of 124bps is nearer to our exit credit cost guidance of 120bps for Q4FY22. Our P&L has exhibited core earnings strength and we are well positioned to absorb higher credit cost if need be.

In addition to the doubling of branch network for our existing products, we are targeting a network of 1,500 branches for our gold loan business over next five years.



## Leadership



### **Board of Directors & Strong Corporate Governance**



Rajesh Sharma, Managing Director Founder & Promoter with over 2.5 decades of experience, Chartered Accountant



Ajit Sharan, Independent Director IAS - Batch 1979 with over 3 decades of experience in varied aspects of public administration

Ex- GM and Director of General

experience, MA (Economics Hons.)





Desh Raj Dogra, Independent Director EX- CEO and MD of CARE ratings with over 4 decades of experience

experience, CA &CS

Beni Prasad Rauka, Independent Director

Group CFO- Advanced Enzyme

Technologies; over 2.5+ decades of



Mukesh Kacker, Independent Director EX- IAS Officer, Jt. Secy (GOI) with over 3 decades of experience, MA(Public Policy), MA (Political Science)

#### **Corporate Governance** Philosophy

- Good Board Practices
- **Control Environment**
- **Transparent Disclosure**
- Well-defined shareholder right 0
- **Board** Commitment 0
- **Employee Empowerment** 0
- Equitable treatment to all the 0
  - stakeholders



#### **Stable Leadership Team**

#### **MSME/Housing Finance**



Amar Rajpurohit (Business Head – MSME & Home Loan) Ex-AU Financiers, Gruh Finance, DHFL with over 17 years of work experience, B.A., LLB Vintage with CGCL: 3.5 years

Prasanna Kumar Singh (Group Collections Head) More than two decades of experience with various BFSI institutions; LLB, MBA Vintage with CGCL: 10 months

Bhavesh Prajapati (Head – Credit, Risk & Policy) Ex-Aadhar Housing Finance, IDFC Ltd, DHFL with over 20 years of experience; MBA- ICFAI Vintage with CGCL: 3.5 years





Hemant Dave (Head - Operations) Ex - Kotak Mahindra Bank, A. F. Ferguson with over 23 years of experience, CA; Vintage with CGCL: 8.5 years

Bhupinder Singh (Head – Legal Litigation) More than a decade experience with various NBFCs in providing legal advice

Vintage with CGCL: 2.5 years

#### **Construction Finance**







Vijay Kumar Gattani (Senior Vice President – Credit) Ex-ICICI Bank, Head of Credit & Policy- ICICI HFC with over 15 years of experience, CA Vintage with CGCL: 6.5 years.

Bhaskarla Kesav Kumar (Associate

Director – Monitoring) Ex AGM

and Unit Head of Corporate

Vintage with CGCL: 7 years

Relationships with SBI

#### vintage with CGCL: 6.5 year

#### Technology



Rahul Agarwal (Chief Technology Officer) Ex-Policy Bazaar, Lava International, IndiaHomes.com with over 17 years of experience, M. Tech (IIT-D) Vintage with CGCL: 7 months

#### **Corporate Functions**









Ashok Agarwal (Associate Director – Accounts, Legal & Compliance) Previously practicing CA with over 26 years of experience, CA and CS Vintage with CGCL: 14 years

Suresh Gattani (Associate Director Finance) Ex-Aditya Birla, two decades plus experience in accounts, finance, taxation and corporate planning Vintage with CGCL 15.5 years

Vinay Surana (Head – Treasury) Ex-Founding Member, Axis Bank debt syndication with over 15 years of experience, CA Vintage with CGCL: 13.5 years.

Yashesh Bhatt (VP - Compliance & Secretarial, CS) Previously associated with L&T Fin. Serv., Tata Hsg, M&M, RIL; 15 years of work exp; CS, LLB, MFM-JBIMS Vintage with CGCL: 4 months

CAPRIGLOBAL



#### Thank you

For further information, please get in touch with:

Ravikant Bhat ravikant.bhat@capriglobal.in T: +91 72089 52880

Sheetal Khanduja sheetal@GoIndiaAdvisors.com

sheetal@GoIndiaAdvi M:+91 97693 64166 Rajat Gupta rajat@GoIndiaAdvisors.com M:+91 9971897739